

Agenda



- At a Glance
- Blockchain & Crypto
- Artificial Intelligence at its Best
- The Investment Strategy
- The Portfolio
- The Team
- Terms & Conditions
- Conclusion




At a Glance



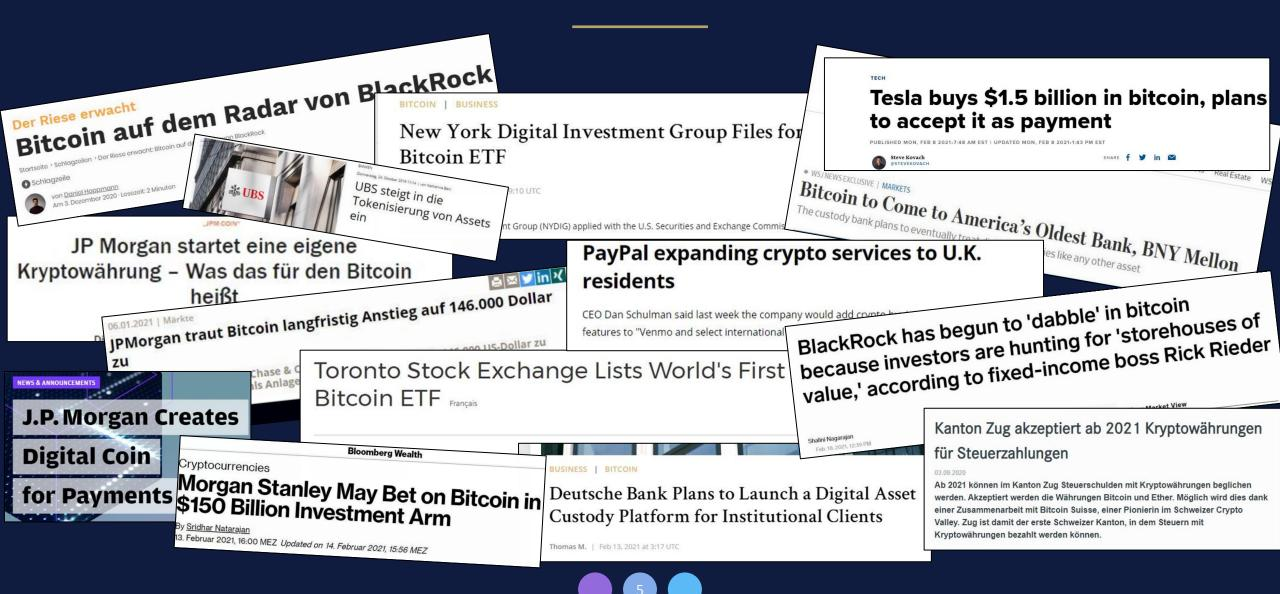


Investment Description




- Actively managed and diversified crypto strategy
- Selects and trades liquid crypto coins, currencies, and derivatives
- Based on state-of-the-art artificial intelligence technology with trades being executed fully automatically
- Adaptation to changing market conditions in an efficient, prompt, and professional manner
- Uncorrelated approach to Bitcoin, other cryptocurrencies, and/or broad market indices
- Especially suitable for the highly volatile crypto markets
- Volatility dampening diversification from directional strategies
- Ability to cushion against specific market risk while capturing further growth and capitalizing on potential market opportunities
- Aimed delivery of high and consistent
- Strict portfolio and operational risk management to address general and specific crypto asset risks

Everybody is on Board!



Crypto Alpha Strategy

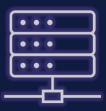
What We Do



Successfully applied artificial intelligence in Crypto markets



Actively trade crypto currencies with a market neutral strategy



State-of-the-art technical integration



High risk-adjusted return with no long bias



Exchange listed product – public offer



Daily tradable via own bank account



Live Performance

136.0% Performance with a Maximum Drawdown of -36.1%*



^{*}The performance is shown after fees. From January 2020 to April 2021, the track record shown is based on the performance of an institutionally managed account based on data provided by SpeedLab AG. Since April 2021, stock market prices of the certificate are used. Specific account limitations, size, risk parameters, and currency fluctuations may result in significant tracking errors between different accounts. Past performance is not a guarantee of future results and may not be repeated. The investments discussed may fluctuate in value and investors' capital may be lost entirely.

Status: End of February 2024



Significantly Reduced Risk

Max. Bitcoin Drawdowns Compared to our Strategy



Status: End of February 2024



Our Benefits vs. Long Only

CRYPTO ALPHA STRATEGY

BITCOIN LONG ONLY (BENCHMARK)

Directional	long / short	100% long and needs Bull Market
Drawdown	< 36%	> 90%
Sharpe Ratio	> 1	-0.2 to 1.4 (dependant on time frame)
Bear Market	Can perform also in falling market	Loses in falling market
Diversification	Diversified portfolio	Concentrated risk
Correlation	Uncorrelated to crypto and other asset classes	1.0 correlation by definition
Custody	Buy through your bank or broker	Wallet or bankable products

Live Example

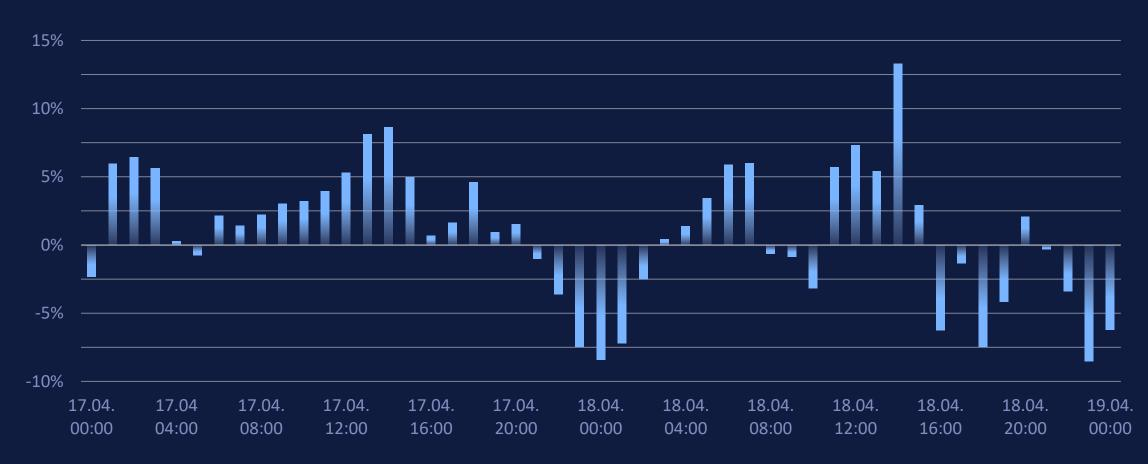
Performance During Flash Crash 17.04.21 – 18.04.21



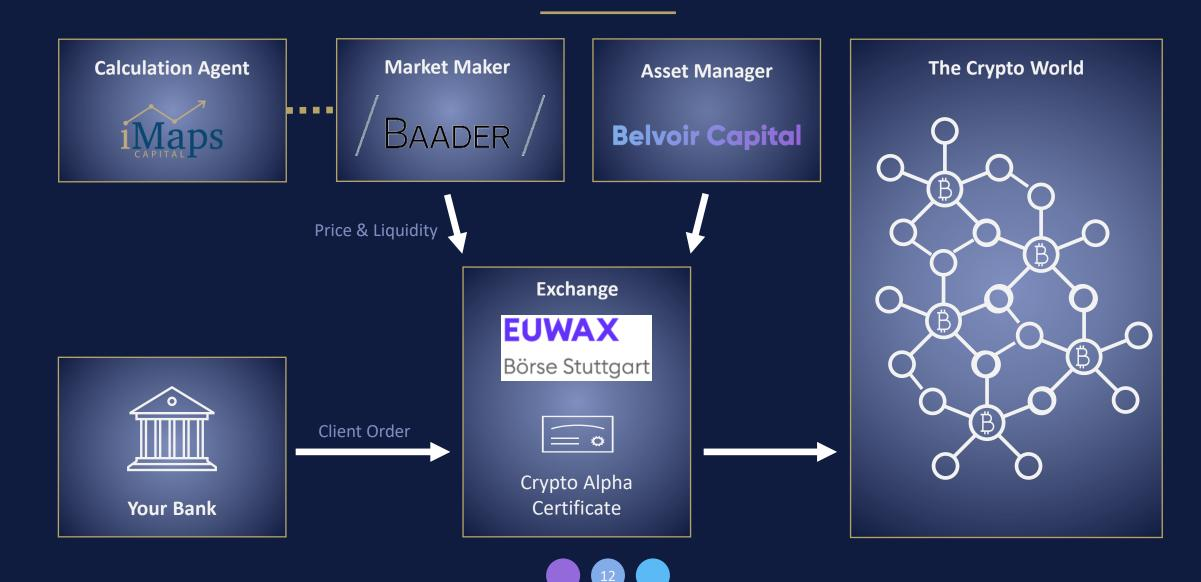


Live Example

Dynamic Net Exposure During Flash Crash 17.04.21 – 18.04.21

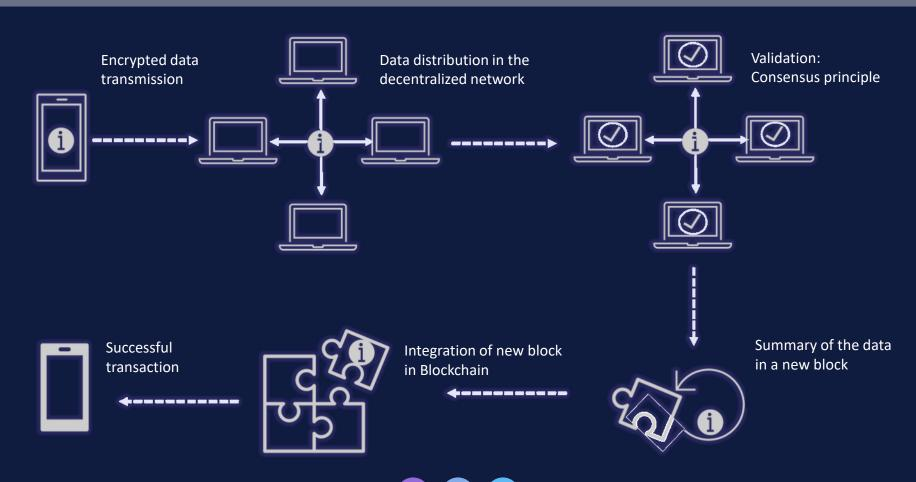


Easy Access to the New World





Blockchain at a Glance



Advantages of the Blockchain







Speed



Data Integrity



Reliability



Transparency





Escape Helicopter Money and Financial Repression with Crypto

- New asset class and an alternative
- Maximum number of coins
- Very low correlation to other asset classes
- Unregulated / hard access of government
- Potential inflation protection with only small allocation
- Potential protection against financial repression
- Highly fungible / easily transferable















Advantages of Cryptocurrencies



Decentralized



Fast



Direct



Safe



Cost-effective



High Potential







Crypto Market Size Comparison



Global Bonds	Global Equities	All Money	Physical Money	Gold Market Cap	Apple	Total Crypto Market	USD in Circulation	Amazon	Bitcoin	Jeff Bezos	Bill Gates
\$128.3	\$95	\$83.6	\$37	\$11	\$3.0	\$2.02	\$1.7	\$1.6	\$1.03	\$196	\$131
Trillion	Trillion	Trillion	Trillion	Trillion	Trillion	Trillion	Trillion	Trillion	Trillion	Billion	Billion

Status: End of September 2023

Sources: ICMA, CNBC, CIA World Factbook, MarketWatch, 8marketcap, Coinmarketcap, Federalreserve, Forbes





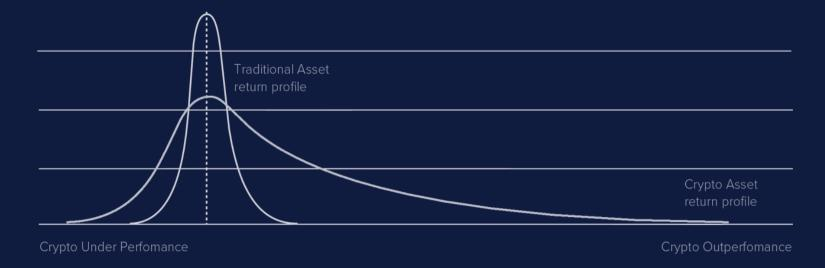
Small Allocation to Crypto Makes a Big Difference



Status: End of February 2024

You Can't Afford to Miss Crypto

- Crypto return distribution is extremely positively skewed A must-have in any portfolio
- Potential for 10 times, 20 times or even more capital growth



Source: Medium, Crypto Assets: The Allocation of Crypto in a Balanced Portfolio https://medium.com/@Swissonecapital/crypto-assets-the-allocation-of-crypto-in-a-balanced-portfolio-649d0a848f00



Artificial Intelligence at its Best



Applied Artificial Intelligence for over 7 years



Highly trained agents by reinforcement learning



Highly experienced team & ahead of other market participants



Cooperation with world leading university in this field



Reinforcement Learning applied to crypto market delivers outstanding returns



Artificial Intelligence meets crypto -> high tech applied to emerging (crypto) market = high profitability







Artificial Intelligence at its Best

Man vs. Artificial Intelligence

Negative emotions (fear, greed)

Limited working time (sleep, weekends, holidays, illness)

Limited data processing capacity

Negative marginal utility of risk





Non-emotional

Virtual workspace, speed, and 24/7 availability

Modular investment strategy

High & low latency data processing

State-of-the-art learning algorithms

Artificial Intelligence at its Best

Reinforcement Learning

- Reinforcement Learning
 - Algorithm learns how to act in each environment in order to maximize a numerical reward
 - Actions receive feedback with reward or punishment logic which trains the learning algorithm
- Implementation of Deep Q Learning
 - Training of algorithm to act as a trader
 - Inputs (state) are market price chain of Crypto
 - Reward is P&L of future price
 - The agent learns based on reward system
 - The agent also considers punishments for over activity







Al self-developed algorithms



Currently 20 AI agents live



500+ computer-automated AI agents in training



Highest flexibility and adaptive to market



Al agents are dynamic



2 layers of adaptivity

- Each AI agent reacts to market condition
- Possible replacement of agent with better performing / newer agent








- We call our trading robots "agents" 1
- Currently 20 agents in live operation
- Permanent training of 500+ agents in background and ready to step in depending on performance and market environment
- Periodic reshuffle of agents according to R&D results

500+ agents in training



20 agents in live operation






¹ According to Reinforcement Learning, each working machine unit is determined as an "agent"

Investment Aim



Construct dynamic & balanced portfolio



Uncorrelated to other asset classes



Non-directional & mainly market neutral



Generate Alpha in any market condition

Performance Objectives

Strategy

long / short market neutral, non-Corr. to Bitcoin Managed by

20 Al agents, 100% computerautomated Aimed Return

> 60% p.a.

Max. Exposure

Gross < 200% Net < 100%

Sharpe Ratio

> 2

Max. Drawdown

< 20%

Edge

Al Reinforcement Learning Approach

100% driven by proprietary self-directed technology

Constant & Strict Risk Management

Operative Risk Management

Auto-Software for Dynamic Risk Management

Diversity via Strategy, Markets, and Time Frame

- Weekly checks of performance deviation
- 24-hour physical monitoring through employees
- · Red button/kill switch for emergencies
- Mirror server architecture
- Monitoring through Investment Committee
- Dynamic risk adjustment and automatic reverse of the position limit per open position, loss limit, portfolio exposure
- Continuous research & development process for risk, portfolio and money management
- 20 different AI agents-traders
- Massive liquidity: slippage effects can only be avoided in the most liquid and 24-hour trading markets (FX, indices, interest rates futures) with minimum correlation
- Trade: dynamic trading windows, hourly review, long-short

Main Characteristics



Intraday dynamic trade adjustment



Algorithm trading



Hourly revaluation of each trade / hourly trade generation



Highly adaptive



Average holding period between 3 and 24 hours



Flexible weighting according to market situation











Monthly Returns Since Inception													
YEAR	JAN	FEB	MAR	APR	MAY	JUN	JUL	AUG	SEP	ОСТ	NOV	DEC	TOTAL
2020	5.3%	-1.4%	1.7%	4.2%	-3.4%	-1.2%	4.8%	32.7%	15.2%	0.7%	3.7%	22.6%	115.3%
2021	4.2%	7.9%	-5.4%	2.3%	0.5%	-3.8%	6.2%	1.6%	3.4%	4.5%	2.4%	-8.5%	14.9%
2022	-9.4%	-2.0%	0.1%	-0.9%	-6.3%	-4.0%	2.3%	1.6%	-7.2%	1.1%	-8.8%	0.6%	-29.2%
2023	6.0%	2.0%	2.9%	-1.1%	-0.4%	1.2%	2.5%	-1.0%	-0.8%	2.2	-0.8	5.3%	19.2%
2024	-0.7%	13.9%											13.1%
Our Current Investment Universe													

Our Current investment Universe

















Cardano





Chainlink



EOS



Stellar



Polygon



Avalanche





NEAR

Bitcoin

<u>Et</u>hereum

Litecoin

Bitcoin Cash **P**

Coin

Binance

Ripple

The second

Cosmos

Tron

Neo

Dogecoin

Polkadot

Ethereum Classic

VChain

Waves

Monero

Uniswap

Terra

Theta

Solana

Filecoin

...and many more in R&D and to be added in the future.



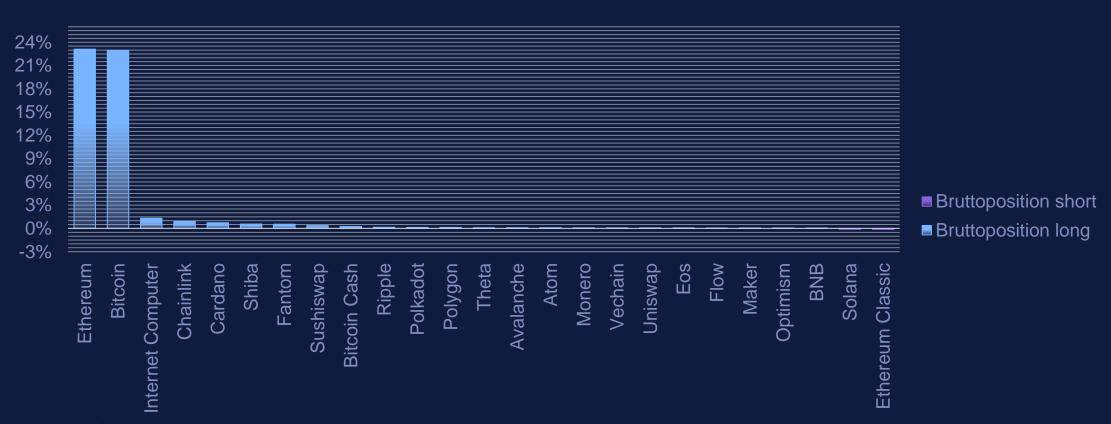




Statistics per February 29, 2024

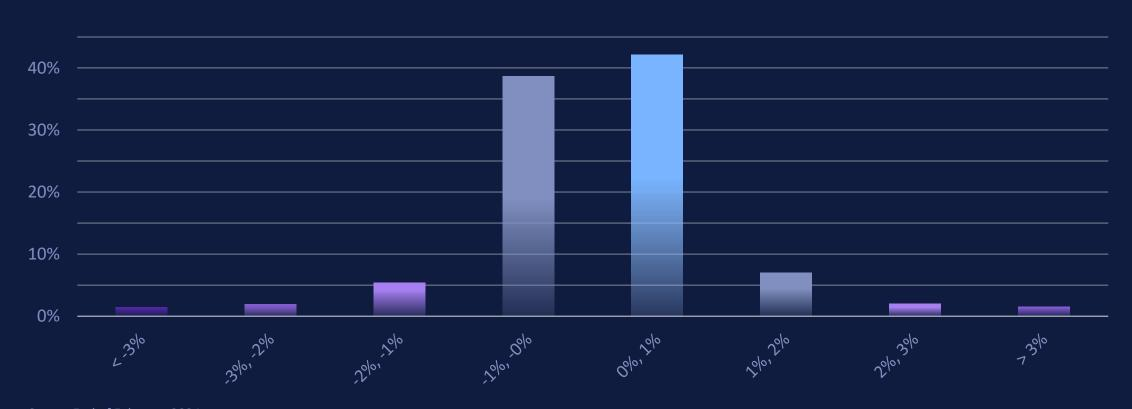
	3 MONTHS	YTD	1 YEAR	LIVE STRATEGY
Performance	19.2%	13.1%	24.8%	136.0%
Volatility (annualized)	15.6%	16.8%	10.2%	18.0%
Max. Drawdown	-0.7%	-0.7%	-1.8%	-36.1%
Correlation with Bitcoin (daily %)	0.72	0.74	0.67	0.21

Asset Allocation



Status: End of February 2024

Distribution of Daily Returns since January 2020



Status: End of February 2024

The Team





The Team

Your Contact Persons for Crypto Alpha – Experienced and Skilled Professionals







Steffen Bauke Chief Executive Officer

Adrian Marcu Head of Investment Solutions

Ioannis Poimenidis CEO Speedlab AG







The Team

Our Technology Provider



Swiss FinTech alternative investment firm

Founded in 2014

Based in Cham, Switzerland Subsidiary in Munich, Germany

- Proprietary provider of quantitative AI technology for institutional clients
- Specialized absolute return quant-portfolios
- Managed by smart digital applications
- Automated risk minimizing filters and processes
- Self-directed and fully automated technology
- 100% in-house developed end-to-end software
 - → http://www.speedlab.ag/



Belvoir Capital

Terms & Conditions

ISIN	DE000A3GQF18	Stock Exchange	Stuttgart Exchange (EUWAX)
Valor	110304963	Management Fee	2% p.a.
WKN	A3GQF1	Performance Fee	20% (HWM)
Structure	Exchange Traded Instrument (AMC)	Base Currency	EUR
Investment Manager	Belvoir Capital AG	Offering	Public
Underlying Issuer	iMaps ETI AG	Minimum Initial Investment	1 Unit (EUR 1'000)
Administrator	iMaps Capital Markets	Liquidity/Pricing	Daily (EUWAX)
Custodian	Baader Bank	Inception Date	March 2021
Technology Provider	SpeedLab AG	Registration for public distribution	D, A, CH, I, FL, IRE, LUX, UK

Conclusion





Conclusion

Become Part of the Future



"Intelligence is the ability to adapt to change."

Stephen Hawking

Source: www.shutterstock.com







Disclaimer

The prospectus and the basic information sheet for the issuance program of Exchange Traded Instruments in the form of derivative securities got approved by FMA Liechtenstein and can be downloaded free of charge from the website www.imaps-capital.com/etis

This document is marketing/advertising material. The information contained in this document is expressly not aimed at persons, whose nationality or place of residence prohibit access to such information due to the applicable legislation. This document is exclusively addressed to persons who are residents of Switzerland, Germany, Austria, Italy, Ireland, Luxembourg and Liechtenstein. In United Kingdom, Norway, Iceland and all other, not previously mentioned EU-countries, the information is explicitly addressed to Professional Investors only. The document is not directed to persons from all other countries, especially not to U.S. persons and/or U.S. residents.

This document is for your information only and does not constitute an offer, an offer or an invitation to make an offer and/or to buy or sell investment products. This information does not address individual circumstances of a potential investor. Interested investors may purchase the investment products on the stock exchange through their bank or broker. This document may not be forwarded, published, reproduced or duplicated in whole or in part without written consent. The information contained therein has been obtained from reliable sources. Nevertheless, BELVOIR CAPITAL AG disclaims any contractual or tacit liability for incorrect or incomplete information. All information and opinions are subject to change without notice.



Version: March 8, 2024

CONTACT DETAILS

BELVOIR CAPITAL AG
Beethovenstrasse 9
CH-8002 Zürich
+41 (0) 44 206 30 40
cryptoalpha@belvoircapital.com